C-SERIES C5000 XLE

COMBILIFT
LIFTING INNOVATION

The electric multi-directional forklift designed for the safe, space saving and productive handling of long and bulky loads.

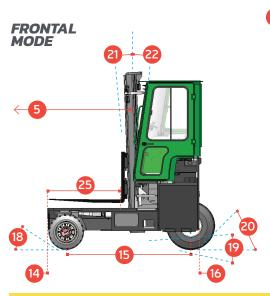


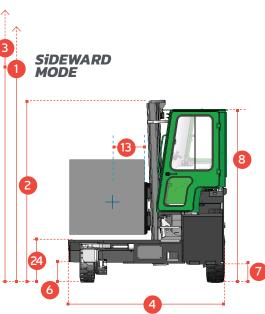




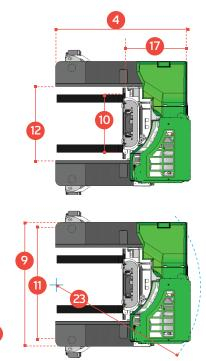


C-SERIES C5000 XLE





80V / 19kW



DESCRIPTION	C5000 XLE
·	4040 mm
	0 mm
_	2990 mm
Max. (Mast raised)	5005 mm
Overall Length	2525 mm
Mast Travel	1300 mm
Ground Clearance Under Mast	275 mm
Ground Clearance to Centre of Wheelbase	310 mm
Height Over Cab (Without work - lights)	2790 mm
Width	2360 mm
Outside Spread of Fork Arms	1350 mm
Track Front	2115 mm
Frame Opening	1400 mm
Load Centre Distance	600 mm
Overhang Front	310 mm
Wheelbase	2055 mm
Overhang Back	165 mm
Length From Face of Fork	1325 mm
Approach Angle	45°
Ramp Angle	29°
Departure Angle	45°
Forward Tilt	3°
Backward Tilt	5°
Minimum Outside Radius	2500 mm
Platform Height	680 mm
Platform Length	1200 mm
C	F0001
	5000kg
	7100kg 14 km/h
·	
,	10% 80V / 700Ah
	150 mm x 50 mm x 1200 mm
	OD 585 mm / Width 254 mm OD 800 mm / Width 295 mm
	Green & Grey
	80V / 5kW Rear & 2 x 80V 3kW Front
	Overall Length Mast Travel Ground Clearance Under Mast Ground Clearance to Centre of Wheelbase Height Over Cab (Without work - lights) Width Outside Spread of Fork Arms Track Front Frame Opening Load Centre Distance Overhang Front Wheelbase Overhang Back Length From Face of Fork Approach Angle Ramp Angle Departure Angle Forward Tilt Backward Tilt Minimum Outside Radius

Multi-Directional



Features Include:

- Rubber Mounted Cabin
- AC Motor Technology
- Multi-Direction Operation
- · Load Sensing Steering
- Curtis AC Software
- 4 Way Lever Positioning of Wheels
- 3 Wheel Drive

 $International\ Patent\ Application\ No.\ PCT/EP2014/053066; UK\ Patent\ Application\ No.\ GB\ 1302811.3$

COMBILIFT HAS A POLICY OF CONTINUOUS PRODUCT DEVELOPMENT AND RESERVES THE RIGHT TO ALTER SPECIFICATIONS WITHOUT PRIOR NOTICE. SPECIFICATIONS AND/OR DIMENSIONS MAY VARY FROM THOSE ILLUSTRATED IN SOME COUNTRIES.

K AC Electric Pump Motor